

Match Statistics

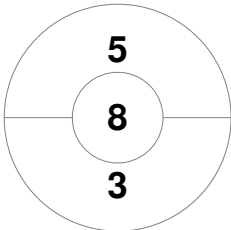
Match #	Date	Time	Pool / Class	Pitch
5	05 Jan 2017	16:00	Pool A	Indoor Pitch 1

Australian Capital Territory					
Timeouts			GK Subs		

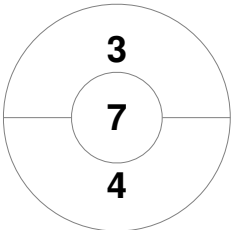
Official	1	2	T
ACT	2	1	3
WA	3	1	4

Western Australia					
Timeouts	13	38	GK Subs		

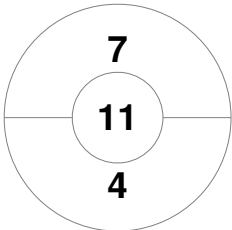
Penalty Corners



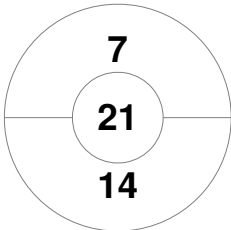
ACT



WA

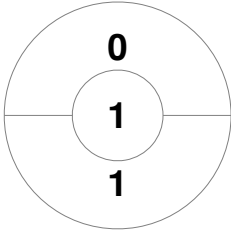


ACT

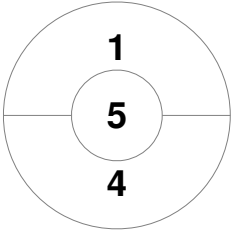


WA

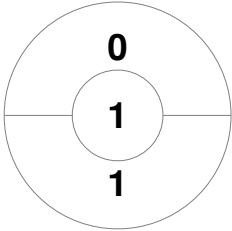
Circle Entries



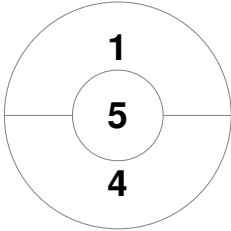
ACT



WA



ACT

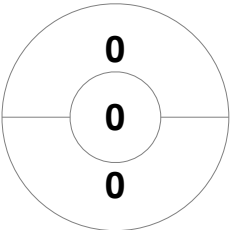


WA

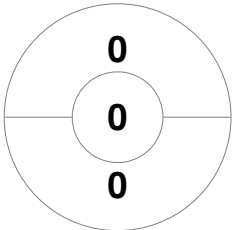
Shots on Target

Shots

Possession %



ACT



WA

